UNITED STATES SECURITIES AND EXCHANGE COMMISSION Washington, D.C. 20549

FORM 8-K

CURRENT REPORT

Pursuant to Section 13 or 15(d) of the Securities Exchange Act of 1934

Date of report (date of earliest event reported): December 8, 2020

TONIX PHARMACEUTICALS HOLDING CORP. (Exact name of registrant as specified in its charter)

Nevada (State or Other Jurisdiction of Incorporation) 001-36019 (Commission File Number) 26-1434750 (IRS Employer Identification No.)

26 Main Street, Suite 101, Chatham, New Jersey 07928 (Address of principal executive offices) (Zip Code)

Registrant's telephone number, including area code: (212) 980-9155

Check the appropriate box below if the Form 8-K filing is intended to simultaneously satisfy the filing obligation of the registrant under any of the following provisions (see General Instruction A.2. below):

- ☐ Written communications pursuant to Rule 425 under the Securities Act (17 CFR 230.425)
- ☐ Soliciting material pursuant to Rule 14a-12 under the Exchange Act (17 CFR 240.14a-12)
- ☐ Pre-commencement communications pursuant to Rule 14d-2(b) under the Exchange Act (17 CFR 240.14d-2(b))
- ☐ Pre-commencement communications pursuant to Rule 13e-4(c) under the Exchange Act (17 CFR 240.13e-4(c))

Securities registered pursuant to Section 12(b) of the Act:

Title of each class	Trading Symbol(s)	Name of each exchange on which registered
Common Stock	TNXP	The NASDAQ Global Market

Indicate by check mark whether the registrant is an emerging growth company as defined in Rule 405 of the Securities Act of 1933 (§ 230.405 of this chapter) or Rule 12b-2 of the Securities Exchange Act of 1934 (§ 240.12b-2 of this chapter).

Emerging growth company

If an emerging growth company, indicate by check mark if the registrant has elected not to use the extended transition period for complying with any new or revised financial accounting standards provided pursuant to Section 13(a) of the Exchange Act.

Item 7.01 Regulation FD Disclosure

Tonix Pharmaceuticals Holding Corp (the "Company") updated its investor presentation, which is used to conduct meetings with investors, stockholders and analysts and at investor conferences, and which the Company intends to place on its website, which may contain nonpublic information. A copy of the presentation is filed as Exhibit 99.01 hereto and incorporated herein by reference.

The information in this Item 7.01 of this Current Report on Form 8-K, including Exhibit 99.01 attached hereto, shall not be deemed "filed" for purposes of Section 18 of the United States Securities Exchange Act of 1934 (the "Exchange Act") or otherwise subject to the liabilities of that section, nor shall they be deemed incorporated by reference in any filing under the United States Securities Act of 1933 or the Exchange Act, except as shall be expressly set forth by specific reference in such a filing.

Item 9.01 Financial Statements and Exhibits.

(d)	Exhibit No.	Description.
	99.01	Corporate Presentation by the Company for December 2020

SIGNATURE

Pursuant to the requirement of the Securities Exchange Act of 1934, the registrant has duly caused this report to be signed on its behalf by the undersigned thereunto duly authorized.

Date: December 8, 2020 By: /s/ Bradley Saeng

By: /s/ Bradley Saenger
Bradley Saenger
Chief Financial Officer



1



December 2020

Version P0261 12-8-2020 (Doc 0743)

© 2020 Tonix Pharmaceuticals Holding Corp.



Cautionary Note on Forward-Looking Statements

2

Certain statements in this presentation regarding strategic plans, expectations and objectives for future operations or results are "forward-looking statements" as defined by the Private Securities Litigation Reform Act of 1995. These statements may be identified by the use of forward-looking words such as "anticipate," "believe," "forecast," "estimate" and "intend," among others. These forward-looking statements are based on Tonix's current expectations and actual results could differ materially. There are a number of factors that could cause actual events to differ materially from those indicated by such forward-looking statements. These factors include, but are not limited to, risks related to failure to obtain U.S. Food and Drug Administration clearances or approvals and noncompliance with its regulations; our need for additional financing; delays and uncertainties caused by the global COVID-19 pandemic; substantial competition; uncertainties of patent protection and litigation; uncertainties of government or third party payor reimbursement; limited research and development efforts and dependence upon third parties. As with any pharmaceutical under development, there are significant risks in the development, regulatory approval and commercialization of new products. The forward-looking statements in this presentation are made as of the date of this presentation, even if subsequently made available by Tonix on its website or otherwise. Tonix does not undertake an obligation to update or revise any forward-looking statement, except as required by law. Investors should read the risk factors set forth in the Annual Report on Form 10-K for the year ended December 31, 2019, as filed with the Securities and Exchange Commission (the "SEC") on March 24, 2020, and periodic reports and current reports filed with the SEC on or after the date thereof. All of Tonix's forward-looking statements are expressly qualified by all such risk factors and other cautionary statements.



Tonix Pharmaceuticals

- Clinical-stage biopharmaceutical company
 - · Committed to discovering and developing innovative and proprietary new therapeutics
- Focus on developing biologics and small molecules
 - Central Nervous System (CNS)
 - · Pain, neurology, psychiatry, addiction
 - Immunology
 - · Vaccines, organ transplantation, oncology, autoimmune

© 2020 Tonix Pharmaceuticals Holding Corp



Our Pipeline - CNS Portfolio

	CANDIDATES	INDICATION	STATUS
		Fibromyalgia (FM) - Lead Program	Mid-Phase 3 – ongoing
	TNX-102 SL1	PTSD	Phase 3 – ongoing
	1NX-102 SL	Agitation in Alzheimer's	Phase 2 ready
CNS		Alcohol Use Disorder	Phase 2 ready
Portfolio	TNX-1300 ²	Cocaine Intoxication / Overdose	Phase 2
	TNX-1900 ³	Migraine and craniofacial pain	Clinical – pre-IND ⁴
	TNX-601 CR	Depression, PTSD, Neurocognitive Dysfunction from Corticosteroids	Clinical – pre-IND ⁵
	TNX-1600 ⁶	Depression, PTSD and ADHD	Preclinical

¹TNX-102 SL (cyclobenzaprine HCl sublingual tablets) is an investigational new drug and has not been approved for any indication,
²TNX-1300 (T172R/6173Q double-mutant cocaine esterase 200 mg, i.v. solution) is an investigational new biologic and has not been approved for any indication; licensed from Columbia University.

²Assets purchased from Trigemina; license agreement with Stanford University

⁴A Phase 2 trial under an investigator-initiated IND has been completed in the U.S. using TNX-1900

²TNX-601 Ck is in the pre-IND stage in the U.S.; a Phase 1 trial for formulation development was recently completed outside of the U.S.

⁶Assets purchased from TRImaran Pharma; license agreement with Wayne State University

Our Pipeline - Immunology & Biodefense Portfolio

	CANDIDATES	INDICATION	STATUS
	TNX-1800	Covid-19 vaccine - Prioritized Program ¹	Preclinical
	TNX-1810, TNX-1820, TNX-1830	Covid-19 vaccine ¹	Preclinical
	TNX-2300	Covid-19 vaccine ²	Preclinical
	TNX-2600	Covid-19 vaccine ²	Preclinical
Immunology Portfolio	TNX-801	Smallpox and monkeypox preventing vaccine ³	Preclinical
	TNX-1200	Smallpox and monkeypox preventing vaccine ⁴	Preclinical
	TNX-1500	Organ Transplant Rejection/Autoimmune Conditions ⁵	Preclinical
	TNX-1700	Gastric and pancreatic cancers ⁶	Preclinical
	TNX-701	Radioprotection	Preclinical



Overview of TNX-102 SL*

Protectic® proprietary formulation of cyclobenzaprine that supports sublingual administration

TNX-102 SL is a non-opioid, centrally-acting analgesic that works by improving sleep quality

♦ Scientific Rationale for Protectic® Formulation ♦

- Engenders unique pharmacokinetic and pharmacodynamic properties that emphasize sleep properties of cyclobenzaprine while minimizing undesirable properties
- Potential therapeutic value in a constellation of disorders where sleep disturbances are:
 - · Co-morbid
 - Involved in the onset, progression and severity of the disease

*TNX-102 SL is in clinical stage of development and not approved for any indication
© 2020 Tonix Pharmaceuticals Holding Corp

¹Live attenuated vaccine based on horsepox virus vector
²Live attenuated vaccine based on bovine parainfluenza virus vector; option for license with Kansas State University
³Live attenuated vaccine based on horsepox virus
⁴Live vaccine based on vaccinia virus
⁵anti-CD40L humanized monoclonal antibody
⁶recombinant trefoil factor 2 (TFF2) based protein; licensed from Columbia University

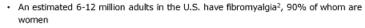
FEATURE	BENEFIT	ADVANTAGE
Cyclobenzaprine	40+ years as oral medication	Established safety record
Formulation: Protectic®	Allows submucosal absorption	Not achievable with oral formulation
Administration: sublingual	Bypasses gut	Avoids first-pass metabolism; reduced formation of "activating" metabolite
Pharmacokinetic profile	Rapid absorption (peak at ~4 hours, low trough levels 8-24 hours)	Desired profile for nighttime action
Dose: low (2.8 to 5.6 mg)	Recruitment of high affinity receptors (5-HT _{2A} , a ₁ , H ₁)	Complimentary trimodal mechanism of action with less risk of off-target interference

© 2020 Tonix Pharmaceuticals Holding Corp.



TNX-102 SL: Potential Treatment for Fibromyalgia (FM)

· Fibromyalgia is considered a central nervous system disorder with symptoms that include: chronic widespread pain, nonrestorative sleep, fatigue, diminished cognition and mood disturbances Believed to result from inappropriate pain signaling in central nervous system in the absence of peripheral injury1



- Causes significant impairment in all areas of life3
 - · Lower levels of health-related quality of life reduced daily functioning
 - · Interference with work (loss of productivity, disability)
- · Fewer than half of those treated for fibromyalgia receive complete relief from the three FDA-approved drugs4
- Substantial off-label use of narcotic painkillers and prescription sleep aids⁵
 - · Among those diagnosed, more than one-third have used prescription opioids as a means of treatment⁶



Volkswagen Check Engine [Photograph]. (2011, October 14). Wikipedia

- I Philips K & Clauw DJ, Best Pract Res Clin Rheumatol 2011;25:141.
 American Chronic Pain Association (www.theappa.org, 2019)
 Schaefer et al., Pain Pract, 2015.
 The three drugs with FDA approval for the treatment of fibromyalgia:
 Pregabalin (Lynica): Didweden (Cymbalia): Minacipran (Savella)
 Prafeet Trents, Fibromyalgia: Cicciosin Resources, 2011.
 Berger A, Dukes E, Martin S, Edelberg J, Oster G, Int J Clin Pract, 2007; 61(9):1458–1508.

TNX-102 SL: Results from Completed FM Trials

.

Completed Trials in FM:

- · Phase 2 (F202 BESTFIT) 205 participants randomized
- · Phase 3 (F301 AFFIRM) 519 participants randomized
- · Phase 3 (F304 RELIEF) 503 participants randomized

Topline Efficacy Results:

- Phase 3 (F304 RELIEF) achieved statistical significance in the primary efficacy endpoint (5.6mg dose)
- Phase 3 (F301 AFFIRM) did not achieve statistical significance in primary endpoint but showed activity (2.8mg dose)
- Phase 2 (F202 BESTFIT) did not achieve statistical significance in primary endpoint but showed activity (2.8mg dose)

Safety:

 Well tolerated; side effects consistent with known side effects of cyclobenzaprine



Phase 3 F304/RELIEF Study: Design

10

General study characteristics:

- Randomized, double-blind, placebo-controlled study in fibromyalgia in 39 U.S. sites (full sample size N=503)
- Adaptive Design: one unblinded interim analysis based on 50% of randomized participants

TNX-102 SL once-daily at bedtime

V= 24

Placebo once-daily at bedtime

N= 255

- 14 weeks -

Primary endpoint (Week 14):

 Daily diary pain severity score change (TNX-102 SL 5.6 mg vs. placebo) from baseline in the weekly average as measured by the numerical rating scale (NRS), using mixed model repeated measures analysis with multiple imputation (MMRM with MI)

Key Secondary endpoints (Week 14):

- Patient Global Impression of Change responder analysis
- Fibromyalgia Impact Questionnaire Revised (FIQ-R) Symptom Domain score
- FIQ-R Function Domain score
- PROMIS Sleep Disturbance instrument T-score
- · PROMIS Fatigue instrument T-score
- Weekly average of the daily diary assessment of sleep quality

Pivotal efficacy study to support NDA approval

¹Two week run in at 2.8 mg dose at bedtime, followed by 12 weeks at 5.6 mg dose



F304/RELIEF Study Topline Data: Statistical Significance Achieved on Pre-specified Primary Efficacy Endpoint (p=0.01)

11

Primary Outcome Measure at Week 14	Placebo (N=255)	TNX-102 SL ² (N=248)	Treatment Difference	P value
			Difference in LS Mean Change from Baseline Between TNX-102 SL and Placebo (SE)	
Daily Pain Diary, NRS	-1.5 (0.12)	-1.9 (0.12)	-0.4 (0.16)	0.010*

Statistical Method: Mixed Model Repeated Measures analysis with Multiple Imputation

*p<0.0452 (requisite p-value hurdle for full study after Interim Analysis)

Same primary endpoint analysis for FDA approvals of Cymbalta® and Lyrica® in fibromyalgia

Abbreviations: LS = least squares; NRS = numeric rating scale; SE = standard error

- Primary efficacy analysis also supported by an exploratory 30% responder analysis of daily diary pain, which indicated 46.8% on TNX-102 SL versus 34.9% on placebo achieved a 30 percent or greater reduction in pain (logistic regression; odds ratio [95% CI]: 1.67 [1.16, 2.40]; p=0.006)
 - 30% responder analysis was the primary analysis in F301 AFFIRM study of TNX-102 SL 2.8 mg
 - Also was the same primary endpoint analysis for FDA approval of Savella® for fibromyalgia

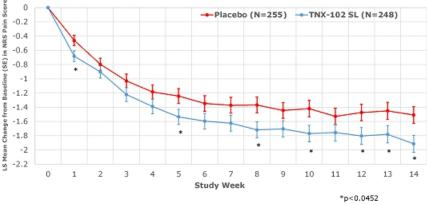
² TNX-102 SL is in clinical stage of development and not approved for any indication



F304/RELIEF Study: Primary Efficacy Endpoint Results (continued)

12





14



F304/RELIEF Study: Key Secondary Efficacy Endpoints

Outcome Measure at Week 14	Intent-to-Treat Analysis ¹	P-value
Non-Specific		
Patient Global Impression of Change	Responder Analysis: Proportion "Much Improved" or "Very Much Improved"	0.058
Fibromyalgia Syndrome-Related		
FIQ-R Symptom Domain	Mean Change from Baseline	0.007#
FIQ-R Function Domain	Mean Change from Baseline	0.009#
PROMIS Fatigue	Mean Change from Baseline	0.018#
Daily Sleep Quality Diary, NRS	Mean Change from Baseline	<0.001#
PROMIS Sleep Disturbance	Mean Change from Baseline	<0.001#

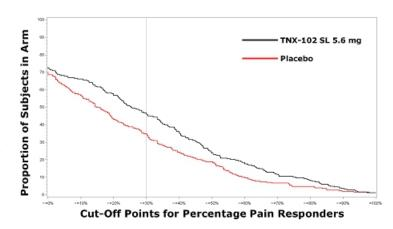
[#] nominally significant at p<0.0452

© 2020 Tonix Pharmaceuticals Holding Corp



F304/RELIEF Study: Continuous Responder Analysis (CRA) Graph

- The CRA graph allows one to see the proportion of responders over an entire range of cut-off points
- For example, >=30% improvement in pain is considered clinically meaningful in pain studies
- Looking at that vertical line at >=30% and visualizing a horizontal line to the y-axis tells you the proportion of each arm that achieved that level of pain improvement or better (47% for TNX-102 SL and 35% for placebo)
- It can be seen that TNX-102 SL separates from placebo, always at a higher proportion, up to about >=95% improvement



Tombined periods (pre- and post-interim analysis); responder analysis is by Logistic Regression (missing = non-responder); the five mean change analyses are by Mixed Model Repeated Measures with Multiple Imputation
Abbreviations: FIQ-R = Fibromyalgia Impact Questionnaire – Revised; NRS = numeric rating scale; PROMIS = Patient-Reported Outcomes Measurement Information System

^{*}TNX-102 SL is in clinical stage of development and not approved for any indication



Adverse Events* (AEs) in F304/RELIEF Study

	TNX-102 S	L (N=248)	Placebo	(N=255)	Total (N	I=503)
Administration Site Reactions	N	%	N	%	N	%
Tongue/mouth numbness	43	17.3	2	0.8	45	8.9
Tongue/mouth pain/discomfort	29	11.7	5	2.0	34	6.8
Taste impairment	16	6.5	1	0.4	17	3.4
Tongue/mouth tingling	14	5.6	1	0.4	15	3.0
Systemic Adverse Events	N	%	N	%	N	%
Somnolence/Sedation	14	5.6	3	1.2	17	3.4

^{*} Table reports only AEs at rate of greater than 5% in either treatment arm

No serious and unexpected AEs in RELIEF related to TNX-102 SL

- · Systemic AEs comparable with prior studies and consistent with approved oral cyclobenzaprine product labeling
- · Oral AEs similar to prior studies with TNX-102 SL, although tongue/mouth numbness at about half the rate in RELIEF

© 2020 Tonix Pharmaceuticals Holding Corp.



Safety and Tolerability in F304/RELIEF Study

16

- No new safety signals in RELIEF at TNX-102 SL 5.6 mg dose
- 82.3% in active arm and 83.5% in placebo arm completed the study
- 8.9% in active arm and 3.9% in placebo arm discontinued due to adverse events
- 7 SAEs in study: 2 in active arm and 5 in placebo arm
 - Of 2 in active arm, one was motor vehicle accident with multiple bone fractures, and other was pneumonia due to infection; both deemed unrelated to TNX-102 SL
- · Similar oral administration site reactions as in prior studies with TNX-102 SL
- Overall low rates of systemic side effects, highest being somnolence/sedation at 5.6% in active group, 1.2% in placebo



TNX-102 SL 5.6 mg for Fibromyalgia: 2nd Phase 3 F306/RALLY Study – Enrollment Ongoing

17

General study characteristics:

 Randomized, double-blind, placebo-controlled study in fibromyalgia in approximately 40 U.S. sites (N=470)

TNX-102 SL once-daily at bedtime

5.6 mg (2 x 2.8 mg tablets)¹

N= ~23

Placebo once-daily at bedtime

N= ~235

14 weeks

Primary endpoint (Week 14):

Daily diary pain severity score change (TNX-102 SL 5.6 mg vs. placebo) from baseline in the weekly average as measured by the numerical rating scale (NRS), using mixed model repeated measures analysis with multiple imputation (MMRM with MI)

Key Secondary endpoints (Week 14) include:

- Patient Global Impression of Change (PGIC): Proportion of patients with a rating of "very much improved" or "much improved"
- Fibromyalgia Impact Questionnaire Revised (FIQR): Symptoms Domain

Topline results expected in second half 2021

Potential pivotal efficacy study to support NDA approval

¹Two week run in at 2.8 mg dose at bedtime, followed by 12 weeks at 5.6 mg dose

2020 Tonix Pharmaceuticals Holding Corp



Approved Fibromyalgia Pharmacotherapies

18

Pfizer

- · Drug: Lyrica® or pregabalin (U.S. patent expired in 2018)
- · Approved: 2004
- Mechanism: modulates nerve impulses involved in the transmission of pain through selective binding to the alpha2-delta protein of the voltage-gated calcium channels in CNS tissues
- · Peak Sales: Approximately \$5 billion (including all approved indications)

Lilly

- Drug: Cymbalta® or duloxetine (U.S. patent expired 2014)
- · Approved: 2004
- · Mechanism: serotonin and norepinephrine reuptake inhibitor (SNRI)
- · Peak Sales: Approximately \$5 billion (including all approved indications)

Abbvie (developed by Forest Laboratories)

- · Drug: Savella® or milnacipran (patent expires 2021)
- Approved: 2009
- · Mechanism: serotonin and norepinephrine reuptake inhibitor (SNRI)
- Peak Sales: \$400 million (fibromyalgia indication only)
 The Peak Sales: \$400 million (fibromyalgia indication only)



Other Fibromyalgia Pharmacotherapies in Development in the U.S.

19

Axsome Therapeutics - AXS-14

- · Drug: esreboxetine
- Mechanism: Selective norepinephrine reuptake inhibitor
- Developmental Stage: At least mid-Phase 3 (Phase 2 and Phase 3 trial positive*)

Aptinyx - NYX-2925

- Drug: ((2S, 3R)-3-hydroxy-2-((R)-5-isobutyryl-1-oxo-2,5-diazaspiro(3.4)octan-2-yl)butanamide)
- · Mechanism: NMDA receptor modulator
- · Developmental Stage: Phase 2 study is "active, not recruiting"

Teva - Ajovy®

- · Drug: fremanezumab Anti-CGRP antibody
- Developmental Stage: Phase 2 proof-of-concept study "recruiting"

*licensed from Pfizer, Jan 2020



TNX-102 SL for Posttraumatic Stress **Disorder (PTSD): Three Recent Trials**

20

Phase 2 P201 "AtEase" - Military-related PTSD1

- Reported May 2016 (mITT, N=231)
- 3 groups: Placebo (n= 92), TNX 2.8 mg (n= 90) and TNX 5.6 mg (n=49) Primary endpoint (2.8 mg dose): CAPS-5 CFB, Week 12: MMRM, P=0.26 (two-sided)
- Secondary endpoints (5.6 mg dose): CAPS-5 (P = 0.053), PGIC (P=0.035) and CGI-I (P=0.041)

Phase 3 P301 "HONOR" - Military-related PTSD2

- · Discontinued August 2018 (randomized, N=358) due to "futility" at interim analysis (IA)
- 2 groups at IA: Placebo (n= 125) and TNX 5.6 mg (n= 127)
- Primary endpoint (5.6 mg dose): CAPS-5 CFB, Week 12: MMRM with MI, P=0.60 (two-sided)
- Secondary endpoints (5.6 mg dose): PGIC (P=0.020) and CGI-I (P=0.34)

Phase 3 P302 "RECOVERY" - Civilian PTSD3

- · Stopped enrollment in Feb 2020 (randomized, N=192) when interim analysis recommended stop for "futility'
- 2 groups: Placebo (n ~ 96) and TNX 5.6 mg (n ~ 96)
- Remains blinded

ClinicalTrials.gov Identifier: NCT02277704 ²ClinicalTrials.gov Identifier: NCT03062540 ³ClinicalTrials.gov Identifier: NCT03841773 Abbreviations: CAPS-5 = Clinician-Administered PTSD Scale for DSM-5; CFB = change from baseline; CGI = Clinician Global Impression - Improvement; PGIC = Patient Global Impression of Change; mITT = modified Intent-to-Treat; MMRM = mixed model repeated measures; MI = multiple imputation.



Effect of Dose on Adverse Events (AEs) at 5.6 mg in PTSD Studies

21

Dose-related AEs:

- · No serious and unexpected AEs in PTSD at either 2.8 or 5.6 mg doses
- · No unique systemic AEs observed for 5.6 mg dose (but generally, a modest increase in frequency)
- · Severity and incidence of oral hypoesthesia (oral numbness) are not dose related

			P201		Р3	01
		Placebo (N=94)	2.8 mg (N=93)	5.6 mg (N=50)	Placebo (N=134)	5.6 mg (N=134)
	Somnolence	6.4%	11.8%	16.0%	9.0%	15.7%
Systemic	Dry Mouth	10.6%	4.3%	16.0%		
Adverse Event	Headache	4.3%	5.4%	12.0%		
	Insomnia	8.5%	7.5%	6.0%		
	Sedation	1.1%	2.2%	12.0%		
Local	Hypoaesthesia oral	2.1%	38.7%	36.0%	1.5%	37.3%
Administration	Paresthesia oral	3.2%	16.1%	4.0%	0.7%	9.7%
Site Reaction * #	Glossodynia	1.1%	3.2%	6.0%		
#	Product Taste Abnormal				3.0%	11.9%

*Only adverse events (AEs) are listed that are at a rate of ≥ 5% in any TNX-treated group

*No values in a row for either study means the AE in the active group(s) in that study was at a rate of <5%

© 2020 Tonix Pharmaceuticals Holding Corp.



Common Themes from Three Recent PTSD Trials Testing TNX-102 SL

22

- Consistent nominal improvement on sleep item on CAPS-5
 - · E6 sleep disturbance item
 - · Supported by nominal benefits in PROMIS Sleep Disturbance
 - Evidence of "target engagement", appropriate dosing and pharmacokinetics
- · High placebo response measured by CAPS-5 change from baseline
 - Studies appear to have provided "enhanced" standard of care
- Drug separation from placebo at Week 4 was not sustained at Week 12¹
 - · Continued trend of improvement in placebo groups throughout courses of studies
- Patient Global Impression of Change (PGIC) consistently improved at Week 12
 - Patient self-assessment is not tied to disease constructs of CAPS-5/DSM-5
 - Clinician Global Impression of Improvement (CGI-I) also tended to improvement, although was more correlated with CAPS-5 change relative to that seen with PGIC

¹In P201, 2.8 mg dose was nominally positive at Week 4; in P301, 5.6 mg dose nominally positive at Week 4

Multi-dimensional Analyses

23

"21st Century Cures Act" addressed use of novel trial designs, simulations and analyses

- Requiring guidance and encouraging increased reliance on novel and adaptive clinical trial designs, including use of modeling and simulation (sec 3021(b)(2))
- Then-FDA Commissioner Gottlieb expressed strong interest in the use of these innovative tools to expedite product development

Practical and ethical considerations motivate efficient extraction of data from trials with the lowest N's

- Excessively large studies, needlessly:
 - Increase the cost of developing drugs and discourage innovation Delay the approval, marketing and availability of effective drugs

 - Prolong the exposure of participants to ineffective drugs
 - Sometimes show statistically significant effects that are not clinically meaningful
- "Adequate and well controlled" implies that drug approvals should be based on reasonably sized RCTs that show a statistically significant (p < 0.05) probability that drug benefit did NOT occur by chance

© 2020 Tonix Pharmaceuticals Holding Corp



Proposed Analysis: Randomization Honoring Non-Parametric Combination of Tests (RHNPCOT)1

24

Honors the actual randomization method of the study

Uses modern analyses and simulations which are advocated by 21st Century Cures Act

Preserves information from 20 dimensional CAPS-5

· Unlike "total CAPS-5" which collapses data into one dimension

Measure of benefit from all of the CAPS-5 items

- · Not a "trimmed" CAPS-5 with fewer items
- · No a posteriori selection, elimination or weighting of measurements

Assesses PTSD improvement at the Syndromal Level - not Symptom Level

Not pseudo-specific

Efficient use of data with smaller numbers of study participants

- Ethical (not exposing volunteers unnecessarily) and practical (allows for reasonably sized studies)
- · Provides benefit of statistical methods that weren't practical before computers

Concordant with Patient Global Impression of Change (PGIC)

- Patient reported yardstick of benefit not connected to theoretical constructs of nosology
- · PGIC is clinically meaningful

https://www.stat.berkeley.edu/~stark/Seminars/npc-tonix-20.slides.pdf

Pharmacogenomics on study participants

- · P302 had high percentage of participant DNA collected
- P301 has a subset of participant DNA available
- · Exome sequencing to focus on:
 - Drug metabolizing enzymes
 - Neurotransmitter receptors and transporters
 - · Genes related to sleep quality
 - · Genes related to fear extinction memory processing

Plan to propose new analysis for primary endpoint in next PTSD studies

Statistical analysis plan to use RHNPCOT for primary analysis

Phase 3 Study in US

· Protocol in development

Phase 3 Study on Kenyan Police

· Protocol in development with Moi University - expected start date 3Q 2021



TNX-102 SL Intellectual Property -U.S. Protection expected until 2035

26

Composition of matter (eutectic): Protection expected to 2034/2035

United States Patent and Trademark Office (USPTO) issued United States Patent No. 9636408 in May 2017, Patent No. 9956188 in May 2018, Patent No. 10117936 in November 2018, Patent No. 10,357,465 in July 2019, and Patent No. 10736859 in August 2020

- European Patent Office (EPO) issued European Patent No. 2968992 in December 2019 (validated in 37 countries). Opposition filed in October 2020 by Hexal AG
- China National Intellectual Property Administration issued Chinese Patent No. ZL 201480024011.1 in April
- Japanese Patent Office (JPO) issued Japanese Patent No. 6310542 in March 2018, Patent No. 6614724 in November 2019, and Patent No. 6717902 in June 2020
- •10 granted patents (Indonesia, Saudi Arabia, New Zealand, Australia, Mexico, Taiwan, Israel, South Africa)
 •31 patent applications pending (4 being allowed in U.S., China, Israel, South Africa)

Composition of matter (sublingual):

Protection expected to 2033

- NZIPO issued New Zealand Patent No. 631144 in March 2017 and Patent No. 726488 in January 2019
- Taiwanese Intellectual Property Office issued Taiwanese Patent No. I590820 in July 2017, Patent No. I642429 in December 2018 and Patent No. I683660 in February 2020
 Australian Patent Office issued Australian Patent No. 2013274003 in October 2018 and Patent No. 2018241128
- in September 2020
- JPO issued Japanese Patent No. 6259452 in December 2017
- · 20 patent applications pending

Method of use (PTSD) for cyclobenzaprine: Protection expected

to 2030

- Hong Kong Patent Office issued Hong Kong Patent No. HK1176235 in September 2018
 USPTO issued U.S. Patent No. 9918948 in March 2018
 European Patent Office (EPO) issued European Patent No. 250123481 in September 2017 (validated in 37 countries). In response to an opposition filed in June 2018, EPO's Opposition Division maintained the patent in unamended form in October 2019. Opponent has appealed
 Instant application produce.
- 1 patent application pending



Opportunities to Expand TNX-102 SL to Other Indications

27

Role of sleep disturbance more established in common psychiatric and neurological/pain disorders

- Recognized as a core symptom of many of these disorders
- · Traditional sleep medications, which increase sleep quantity, may not provide benefit (benzodiazepines in major depression) or are contraindicated

Psychiatric Disorders

- Stress Disorders (PTSD)
- Mood Disorders (Depression)
- Anxiety Disorders
- Addiction (Alcohol Use Disorder)

Psychiatric Symptoms of Neurological Disorders

- Agitation in Alzheimer's
- Psychosis in Parkinson's, Alzheimer's and other dementias

Chronic Pain States

- Chronic wide-spread pain (fibromyalgia)
- Osteoarthritis

Growing recognition that there are many disorders where sleep disturbances may have a role in the pathophysiology (cardiovascular, metabolic, neurologic)

· Sleep quality plays a homeostatic role in several disorders



TNX-18001: a COVID-19 Vaccine Candidate

28

- Utilizes Tonix's proprietary horsepox virus as a vector
 - · Encodes a protein from SARS-CoV-2, the cause of COVID-19
 - Developed in collaboration with University of Alberta, Canada
- Animal testing with Southern Research Institute
 - Non-human primate immune response positive results reported in 4Q20
 - · Small animal and non-human primate CoV-2 challenge testing data expected in 1Q21
- Manufacturing agreement with FUJIFILM Diosynth
 - · Development for Good Manufacturing Practice (GMP) manufacturing for human
 - GMP² clinical supply expected to be ready for human trials in 2021³

ITNX-1800 (horsepox/Cov-2 spike live vaccine) is at the pre-IND stage of development.

2 Good Menufacturing Practice = GMP

- We cannot predict whether the global COVID-19 pandemic will impact the timing of these milestones.



COVID-19 Vaccine Landscape

We expect more than one vaccine will be approved by FDA

· Different vaccines for different individuals

More than 150 vaccines in development

- Diversity of approaches is important since protective immunity is not yet understood
- Technologies range from never tested before to 220 years old
- · Uncertainty exists around efficacy, durability and importantly, safety

· Live attenuated vector systems in development include:

 Tonix (horsepox), Tonix (bovine parainfluenza), Merck (measles¹- and VSV²based), Zydus Cadila (measles-based)

*Measles-based vaccine, acquisition of Themis, collaboration with Institute Pasteur

2VSV = vesicular stomatitis virus; collaboration with IAVI = International AIDS Vaccine Initiative

© 2020 Toniy Pharmacouticals Holding Corp



Live, Attenuated Virus Vaccines for Other Infectious Diseases¹

30

- Long term, durable immunity
 - Expected to stimulate T cells and provide years to decades of protection

Single administration, scalable manufacturing

- Low dose is amplified by replication, mRNA and protein synthesis at vaccination site
- Block forward transmission (infectivity)
 - Key to conferring herd immunity and protecting immunocompromised

For example, the eradication of smallpox, containment of measles, mumps, and rubella & 2020 Tonix Pharmaceuticals Holding Corp.



TNX-1800 Vaccination of Non-Human Primates Elicited Anti-SARS-CoV-2 Neutralizing Antibodies and Skin Reaction or "Take" in All Eight Animals

31

STUDY DESIGN:

- Compares TNX-1800 (modified horsepox virus encoding CoV-2 spike protein) to TNX-801 (horsepox virus, live vaccine) at two doses in non-human primates. A control group received a placebo.
- Each of these five groups (TNX-1800 high and low dose; TNX-801 high and low dose and placebo) includes four animals.

NEUTRALIZING ANTI-CoV-2 ANTIBODIES:

- At Day 14 after a single vaccination, all eight of the TNX-1800 vaccinated animals made anti-CoV-2 neutralizing antibodies (≥1:40 titer).
- None of the eight TNX-801 vaccinated control animals, or any of the four animals in the placebo group, made anti-CoV-2 neutralizing antibodies (≤1:10 titer).
- Level of neutralizing anti-CoV-2 antibody production was similar between the low and high dose TNX-1800 groups ((1 x 10⁶ Plaque Forming Units [PFU]) and 3 x 10⁶ PFU, respectively.

SKIN TAKE BIOMARKER:

All 16 animals vaccinated with either dose of TNX-1800 or the control TNX-801 manifested a
"take", or cutaneous response, signaling that the horsepox vector elicited a strong T cell
immune response.

© 2020 Tonix Pharmaceuticals Holding Corp.



TNX-1800 Vaccination of Non-Human Primates Findings, Conclusions and Next Phase

32

TOLERABILITY:

TNX-1800 and TNX-801 were well tolerated at both doses.

DOSE:

- Supports the expectation that TNX-1800 at the low dose of 1 x 10⁶ PFU is an appropriate dose for a one-shot vaccine in humans.
- Indicates that 100 doses per vial is the target format for commercialization, which is suited to manufacturing and distribution at large scale.

CONCLUSIONS:

- Data show that TNX-1800 induces a strong immune response to CoV-2 in non-human primates.
- Data confirm that "take" is a biomarker of a strong immunological response to TNX-1800's vector, horsepox virus vaccine, and also indicate that "take" is predictive of a neutralizing antibody response to TNX-1800's cargo COVID-19 antigen, which is the CoV-2 spike protein.

NEXT PHASE:

 In the second phase of the study, the TNX-1800 vaccinated and control animals will be challenged with CoV-2. Results are expected in the first quarter of 2021.

TNX-1800¹: Engineered for Long-term Immunity

33

- Based on "vaccinia" vaccine developed more than 200 years ago by Dr. Edward Jenner to prevent smallpox
 - · Eradicated smallpox (only viral disease ever eradicated)
 - · Elicits durable (many decades) T cell immunity
 - · Single dose protection without adjuvants
 - · Manufacturable at scale
 - · Minimal "cold chain" supply issues
 - · Glass-sparing packaging owing to small unit dose
- Genetic analysis of early vaccines indicates that Tonix's "horsepox" is closely related to Edward Jenner's "vaccinia"
 - Modern "vaccinia" evolved during the 220 years it was propagated by primitive methods – for over 120 years before "viruses" were identified

TRIX-1800 (horsepox/Cov-2 spike live vaccine) is at the pre-BID stage of development & 2020 Tonix Pharmaceuticals Holding Corp.



Why Use a Horsepox Platform for a Vaccine?

34



Horsepox can be engineered to express foreign genes

- Lack of persistence or genomic integration in the host
- Strong immunogenicity as a vaccine
- · Readily manufacture at scale
- · Live, attenuated vaccine direct antigen presentation

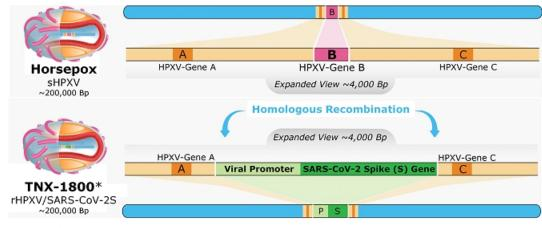


Potential advantages of horsepox over vaccinia

- Maintains strong immunogenicity with potentially improved tolerability
- Relative to non-replicating vaccinia, horsepox's replication in human cells provides direct antigen presentation, which is expected to trigger a T cell immune response, by Class I Major Histocompatibility Complex (MHC) Antigens
- Horsepox may behave differently than vaccinia as a vector, in part because of its different repertoire of genes that modulate immune responses and host range

TNX-1800 is Based on a Horsepox Virus (HPXV) Vector Designed to Express SARS-CoV-2 S Protéin

35



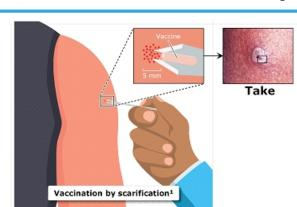
*TNX-1800 is at the pre-IND stage of development

© 2020 Tonix Pharmaceuticals Holding Corp.



Vaccinia Induces a Skin Reaction Called "Take" - Described by Dr. Edward Jenner

36



Biomarker of protection

- · Smallpox was eradicated using this
- · Revaccination indicated for recipients without "take"

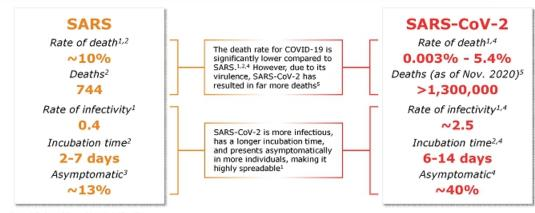
· Measure of T cell immunity

- · No need for blood draws or complex laboratory studies
- · No other functional T cell assay is approved or in clinical use for vaccination

cutaneous reaction, or "take," resulting from a replication-competent live-virus vaccine delivered via scarification, indicating successful vaccination2-

 $\mathop{\circledcirc}$ 2020 Tonix Pharmaceuticals Holding Corp.

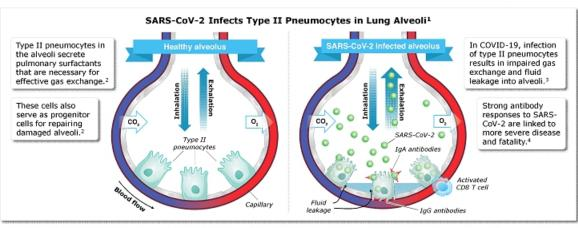
38



- Ceccarelli M, et al. Eur Rev Med Pharmacol Sci. 2020;24:2761-2783
 Rahvan AA, et al. Le Jošesloni in Medicina. 2020;28:21:174-184.
- Rabaan AA, et al. Le Mezioni in Medicina. 2020;28(2):174-184.
 Wilder-Smith A. et al. Emerg Infect Dis. 2020;11(7):1142-1145.
- 4. Center's far Disease Control and Prevention. Accessed November 2000, https://www.cdc.gov/corpnavinus/2019-noov/hcp/planning-scenarios.htm
 - @ 2020 Toniy Pharmacouticals Holding Corp

(b)

Infection of Type II Pneumocytes Can Lead to Lethal Respiratory Illness



Knudsen L, et al. Histrochem Cell Biol. 2018;150(6):661-676.
 Mason RJ. Am J Physiol Lung Cell Nol Physiol. 2020;319(1):L115-L120.

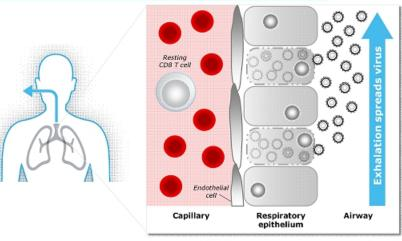
Xu Z, et al. Lancet Respir Med. 2020;8(4):420-422.
 Lee WS, et al. Nat Microbiol. 2020;5:1185-1191.



SARS-CoV-2 Hijacks the Respiratory System to Spread Contagious Virus

 Virus factories release virions by continuous budding

 Breathing, speaking or coughing has the potential to release virions into the air and transmit infection to others



39

40

Ber-On YM, et al. eL/e. 2020;9:e57309.

© 2020 Tonix Pharmaceuticals Holding Corp.

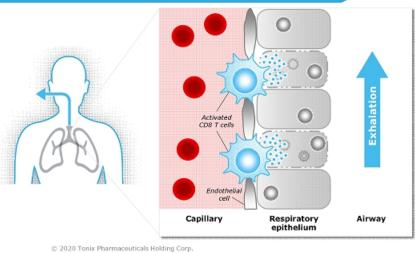


CoV-2 Specific T Cells Kill the Virus Factories

 Natural immunity or vaccine protection has the potential to decrease forward transmission

 T cells specifically kill virally infected cells

Ber-On YM, et al. eL/fe. 2020;9:e57309.



Contrasting T cell and Antibody Immunity

41

T cell immunity

- · Durable or long-lived (many years)
- · Recognize fragments of pathogens on the surfaces of infected cells
- · Cannot recognize pathogens directly
- · Potential to clear viral infections (by killing infected cells)
- · Potential to block forward transmission (contagion) by infected people

Antibody immunity

- · Temporary or short-lived (typically 3-6 months)
- · Recognize pathogens directly
- Potential to block viral entry (by recognizing pathogens)
- · Can only recognize virally infected cells that express viral surface proteins

© 2020 Tonix Pharmaceuticals Holding Corp.



TNX-1800 Upcoming Milestones

42

Southern Research studies will address two key questions:



Will vaccination of animals elicit an immune response to the S protein?

· 4th Quarter 2020 - Non-human primate immune response positive results reported



Will immune response protect animals against a challenge with SARS-CoV-2 virus?

1st Quarter 2021 – Non-human primate and small animal results expected¹

Detailed analysis of primates planned, including:

- · Major cutaneous reaction or "take" in primates
- In vitro stimulation of T cells
- · Neutralizing antibodies

²We cannot predict whether the global COVID-19 pandemic will impact the timing of these milestones

2nd SARS-CoV-2 Vaccine Platform: Bovine Parainfluenza (BPI) Virus

43

Collaboration with Kansas State University to develop a vaccine candidate for the prevention of COVID-19

- Utilizes a novel live attenuated vaccine vector platform and the CD40-ligand to stimulate T cell immunity
- TNX-2300¹ and TNX-2600¹ drive expression of CoV-2 spike and CD40-L

Live attenuated vaccines based on bovine parainfluenza virus²⁻⁶

- · Previously has been shown to be an effective antigen delivery vector in humans, notably well tolerated in infants and children
- Vector is well suited for mucosal immunization using a nasal atomizer, but it can also be delivered parenterally

Data from small animals to measure efficacy in challenge studies using SARS-COV-2 are expected in the second quarter of 2021

¹Pre-¹ND stage of development; ²Halle, AA et al. J Gen. Virology (2003) 84:2153–2162; ²Halle, AA et al. J Virology (2000) 74 (24): 11626–11635; ⁴Karron RA et al. J Inf Dis (1995) 171: 1107-14; ⁵Karron RA et al. Vaccine (2012) 30: 3975–3981; ⁴Schmidt AC et al. J Virology (2001) 75(10): 4594–4603 © 2020 Tonix Pharmaceuticals Holding Corp.



TNX-1300* for the Treatment of Cocaine Intoxication

44

Recombinant protein that degrades cocaine in the bloodstream¹

- Double-mutant cocaine esterase (CocE)
- · CocE was identified in a bacterium (Rhodococcus) that use cocaine as its sole source of carbon and nitrogen and that grow in soil surrounding coca plants2
- · CocE catalyzes the breakdown of cocaine into metabolites ecgonine methyl ester and benzoic acid

Phase 2 study completed by Reckitt Benckiser (TNX-1300 was formerly RBP-8000)³

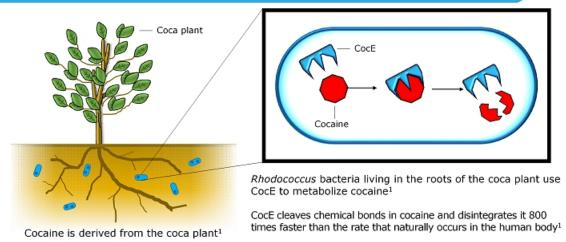
- Volunteer cocaine abusers received cocaine 50 mg i.v. infusion over 10 minutes
- TNX-1300 given one minute after completion of cocaine infusion
 - Rapidly reversed the physiologic effects of cocaine; cocaine plasma exposures dropped by 90% within two minutes
 - · Well tolerated with the most frequently reported adverse events being gastrointestinal disorders (including dry mouth, nausea); nervous systems disorders (including headache, dizziness) and skin and subcutaneous tissue disorders (including hyperhidrosis, dermatitis)

*TNX-1300 (T172R/G1730 double-mutant cocaine esterase 200 mg, i.v. solution) is an investigational new biologic and has not been approved for any indication.

Gao D et al, Mol Pharmacol. 2009. 75(2):318-23.
 Bresler MM et al, Appl Environ Microbiol. 2000. 66(3)
 Nasser AF et al, 3 Addict Dis. 2014;33(4):289-302

TNX-1300 (Cocaine Esterase or CocE) Is a Fastacting Cocaine Antidote

45



Narasimhan D et al. Future Med Chem. 2012.

@ 2020 Toniy Pharmacouticals Holding Core



TNX-1300 Development Plan

46

- Targeting to initiate a Phase 2 open-label, randomized pilot study of TNX-1300 in the first quarter of 2021
- Emergency department (ED) setting with patients coming in for treatment of cocaine and/or polysubstance intoxication
- Objectives
 - · Primary: To evaluate the safety of TNX-1300 in the ED setting
 - · Secondary:
 - To evaluate TNX-1300 in the management of cardiovascular (CV) and other signs and symptoms associated with cocaine intoxication compared to usual care (UC) alone
 - To demonstrate reduction of plasma cocaine, cocaethylene, and ecgonine methyl ester levels after TNX-1300 administration and compare cocaine and cocaethylene levels of TNX-1300 group to those in UC alone



TNX-1900 for the Treatment of Migraine and Craniofacial Pain - Overview

47

Novel intranasal oxytocin formulation being developed as a prophylactic treatment for chronic migraine

· Based on a propriety formulation of oxytocin*, a naturally occurring human hormone that acts as a neurotransmitter in the brain

Clinical and preliminary research has shown that low oxytocin levels in the body can lead to increase in headache frequency, and that increased oxytocin levels can relieve headaches

Certain other chronic pain conditions are also associated with decreased oxytocin levels

Oxytocin when delivered via the nasal route, results in enhanced binding of oxytocin to receptors on neurons in the trigeminal system, inhibiting transmission of pain signals

Intranasal oxytocin has been shown in animals that it can also block CGRP release, a pathway known to be critical to the pathogenesis of migraine attacks.

*Oxytocin is approved by the U.S. Food and Drug Administration (FDA) as Pitocin®, an intravenous infusion or intramuscular injection drug, for use in pregnant women to induce labor. An intranasal form of oxytocin was marketed by Novartis to assist in nursing as Syntocinon®, but the product was withdrawn and the New Drug Application (NDA) has been discontinued. © 2020 Tonix Pharmaceuticals Holding Corp.



TNX-1900 for the Treatment of Migraine -Prevalence

48

One billion individuals worldwide suffer from migraines (~14% of population)1 Migraine is the second leading cause of years lived with disability1

In U.S., the estimated cost of all migraine headaches was \$78 billion in 20142

Approximately 30% of those costs (\$23 billion) were direct medical costs

Chronic migraine (≥ 15 headaches / month) effects about 1-2% of individuals³

- · 75-150 million individuals worldwide
- · 3-7 million in the U.S.

CGRP antibodies are the only migraine specific prophylaxis drugs approved in decades

- Requires parenteral administration (systemic effects on peripheral CGRP pathways)
- Long term safety concerns with prolonged systemic blockade of CGRP receptor⁴

- ¹ GBD 2016 Headache Collaborators, Global, regional, and national burden of migraine and tension-type headache, 1990–2016: a systematic analysis for the Global Burden of Disease Study 2016, Lancet Neurol 2018; 17: 954–76
 ² Gooch, C. L., et al., The Burden of Neurological Disease in the United States: A Summary Report and Call to Action. Ann Neurol. 2017; 81:479–484
 ³ Natoli et al., Global prevalence of chronic migraine: a systematic review, Cephalagia, 2010, 30:599-609
 ⁴ Robbins, At Stake: The Possible Long-Term Side Effects of CGRP Antagonists, https://www.practicalpainmanagement.com/pain/headache/stake-possible-long-term-side-effects-cross-antagonists-across-and-houghber 8, 2020. cgrp-antagonists, accessed November 8, 2020. © 2020 Tonix Pharmaceuticals Holding Corp

TNX-1900 for the Treatment of Migraine – Mechanism of Action

49

Preclinical research showed that nasally applied TNX-1900 selectively inhibits the activity of trigeminal pain-sensing nerve cells and blocks the release of CGRP

 TNX-1900 is believed to interrupt pain signals at the trigeminal ganglia by suppressing electrical impulses, a potentially different activity than drugs that just block CGRP

Migraine attacks are caused, in part, by the release of CGRP from pain-sensing nerve cells that are part of the trigeminal system

The CGRP binds to receptors on other nerve cells and starts a cascade of events that
eventually results in a severe headache. This, in turn, reduces various kinds of
trigeminal nerve associated pain and prevents CGRP from acting at receptors in the
central nervous system that are involved in migraine.

We believe targeted delivery of oxytocin could translate into selective blockade of CGRP release in the trigeminal ganglion and not throughout the body, which could be a potential safety advantage over systemic CGRP inhibition

 In addition, daily dosing is more quickly reversible, in contrast to monthly or quarterly dosing, giving physicians and their patients greater control

© 2020 Tonix Pharmaceuticals Holding Corp.



TNX-1900 for the Treatment of Migraine – Mechanism of Action (continued)

CGRP: NEUROTRANSMITTER THAT HAS BEEN VALIDATED AS KEY MIGRAINE TARGET

TNX-1900 believed to partially block release of CGRP in the trigeminal nerve

Proprietary Nasal to Brain Delivery

Permeates nasal mucosa

Transported to trigeminal system and brain

Oxytocin Receptors Co-Localize with CGRP in most Trigeminal Ganglia Neurons











TARGETED DELIVERY



Overlay of Oxytocin Receptors and CGRP Staining



0.9

Abbrev. CGRP, calcitonin gene-related peptide

TNX-1900: Mechanism of Action (continued)

In animal models, intranasal oxytocin concentrates in the trigeminal system

Inhibits trigeminal neuronal firing, and decreases CGRP (and PACP) release onto meningeal vasculature and within the brainstem

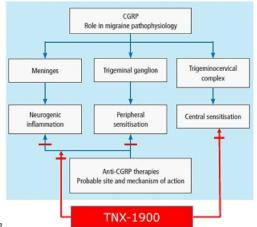
Believed to have effects on:

- Neurogenic inflammation
- Peripheral sensitization, where CGRP otherwise promotes neuronal-glial signaling of pain to trigeminal ganglion
- Central sensitization, in which CGRP otherwise causes sensitization of NMDA receptor, reducing threshold for glutamate – creating allodynia

Anti-CGRP antibodies may only work on inflammation and peripheral sensitization

- Due to poor blood brain barrier penetration

Abbrev. CGRP, calcitonin gene-related peptide; PACP, pituitary adenylate cyclase-activating peptide Figure adapted from Krishnaswamy R et al. Anti-CGRP monoclonal antibodies: breakthrough in migraine therapeutics. Progress in Neurology and Psychiatry. Vol 23.03, July-Sept, 2019.



52



TNX-1900 for the Treatment of Migraine – Development Status

In June 2020, Tonix acquired a proprietary formulation of nasal oxytocin solution for intranasal delivery from Trigemina

Also acquired migraine and pain treatment technologies of Trigemina, Inc. and assumed license for some of technologies from Stanford University

A Phase 2 trial under an investigator-initiated IND has been completed in the U.S. using TNX-1900

Completed by Trigemina prior to acquisition

Tonix intends to submit an IND application for this program to the FDA in the first quarter of 2021

Targeting start of a Phase 2 study of TNX-1900 for the prophylactic treatment of chronic migraine in the U.S. in the second quarter of 2021

 Primary endpoint expected to be mean change in number of migraine headache days from the last 28 days of baseline to the last 28 days of treatment in each treatment group



Pipeline¹ Summary – by Select Therapeutic Areas

53

Public Health

TNX-1800, TNX-1810, TNX-1820 & TNX-1830 (live modified horsepox vaccine) for preventing COVID-19

Preclinical

TNX-2300 and TNX-2600 (live bovine parainfluenza vaccine) for preventing COVID-19

Preclinical

Biodefense

- · TNX-801 (live horsepox vaccine) for preventing smallpox and monkeypox
- · TNX-1200 (live vaccinia vaccine) for preventing smallpox and monkeypox
- TNX-701 (oral radioprotective agent) for radioprotection Preclinical

Transplantation/ Autoimmunity

- · TNX-1500 (anti-CD40-Ligand) for preventing rejection of solid organ transplants Preclinical
- TNX-1500 (anti-CD40-Ligand) for treating autoimmune disease Preclinical

Oncology

 TNX-1700 (rTFF2²) for treatment of gastric and pancreatic cancer



Pipeline¹ Summary – by Select Therapeutic Areas (continued)

Pain

TNX-102 SL (sublingual cyclobenzaprine) for fibromyalgia Phase 3/RELIEF

Phase 3/RALLY

TNX-1900 (intranasal oxytocin) for craniofacial pain Clinical – pre-IND stage

Psychiatry

- TNX-102 SL (sublingual cyclobenzaprine) for PTSD Phase 3/RECOVERY
- TNX-102 SL (sublingual cyclobenzaprine) for agitation in Alzheimer's

Phase 2 ready FDA Fast Track designation

- TNX-601 CR (tianeptine oxalate and naloxone) for depression and PTSD Clinical - Pre-IND stage
- TNX-1600 (triple reuptake inhibitor2) for PTSD, Depression and ADHD³ Preclinical

Addiction Medicine

TNX-1300 (cocaine esterase) for cocaine intoxication Phase 2

FDA Breakthrough Therapy designation

TNX-102 SL (sublingual cyclobenzaprine) for alcohol use disorder

Phase 2 ready

54

TNX-1900 (intranasal oxytocin) for migraine Clinical – pre-IND stage

Neurology

Experimental new medicines and biologics, not approved for any indication

2 (25,48,58)-5-(((2-aminobenzo[d]thiazol-6-yl)methyl)amino)-2-(bis(4-fluorophenyl)methyl)tetrahydro-2H-pyran-4-ol) is an inhibitor of reuptake of three monoamine neurotransmitters (serotonin, norepinephrine and dopamine) – licensed from Wayne State University

3 DHD = attention deficit hyperactivity disorder

Experimental new medicines and biologics, not approved for any indication Recombinant Trefoil Family Factor 2 – licensed from Columbia University



Milestones – Recently Completed and Upcoming¹

55

56

₫ September 2020	Interim analysis of TNX-102 SL Phase 3 F304/RELIEF study in fibromyalgia completed
✓ 4 th Quarter 2020	Non-human primate immune response positive results reported
	Positive topline data from TNX-102 SL Phase 3 F304/RELIEF study in fibromyalgia reported
2021	Initiation of Phase 1 safety study of TNX-1800 for COVID-19 expected
□ 1 st Quarter 2021	Small animal & non-human primate efficacy data from TNX-1800 in COVID-19 models expected
☐ 1 st Quarter 2021	Initiation of Phase 2 open-label safety study of TNX-1300 in ED setting for cocaine intoxication
☐ 1 st Quarter 2021	Submission of IND application for TNX-1900 for the treatment of migraine
☐ 2 nd Quarter 2021	Initiation of Phase 2 study of TNX-1900 for the treatment of migraine
☐ 2 nd Quarter 2021	Small animal efficacy data from TNX-2300 in COVID-19 models expected
□ 2 nd Half 2021	Topline data from TNX-102 SL Phase 3 F306/RALLY study in fibromyalgia expected

 $^{\rm I}\,\text{We}$ cannot predict whether the global COVID-19 pandemic will impact the timing of these milestones.

© 2020 Tonix Pharmaceuticals Holding Corp.



Management Team









Gregory Sullivan, MD Chief Medical Officer

Seth Lederman, MD President & CEO







Bradley Saenger, CPA Chief Financial Officer











Jessica Morris Chief Operating Officer











Thank You!